THE NUCLEAR MEDICINE TECHNOLOGY CERTIFICATION BOARD, INC.

# NMTCB

ANNUAL EXAMINATION REPORT 2020



NMTCB 3558 HABERSHAM AT NORTHLAKE BUILDING I TUCKER, GA 30084 404-315-1739 / FAX: 404-315-6502 board@nmtcb.org www.nmtcb.org

## **Table of Contents**

| Statistics-At-A-Glance          |
|---------------------------------|
| Introduction                    |
| Computer Adaptive Testing       |
| Scaled Score Information 5      |
| Overall Examinee Performance    |
| Group Performance7              |
| All Examinees7                  |
| First-Time Examinees            |
| Repeat Examinees                |
| Alternate Eligibility Examinees |
| Summary10                       |

©2021, The Nuclear Medicine Technology Certification Board, Inc. All Rights Reserved. This publication is protected by copyright. No part of it may be reproduced, stored in a retrieval system, or transmitted in any form or by any means, electronic, mechanical, photocopying, recording, or otherwise, without the prior express written permission of the Nuclear Medicine Technology Certification Board, Inc.

#### **All Examinee Attempts**

| Total Number:      | 601 |        |
|--------------------|-----|--------|
| Total Number Pass: | 466 | 77.54% |
| Total Number Fail: | 135 | 22.46% |

#### **Summary Statistics:**

| Range of Scores    | 200-461 |
|--------------------|---------|
| Average Score      | 394.81  |
| Standard Deviation | 30.89   |
| Median Score       | 398     |

#### First-Timers (Nuclear Medicine Program Graduates)

| Total Number:      | 514 |        |
|--------------------|-----|--------|
| Total Number Pass: | 434 | 84.44% |
| Total Number Fail: | 80  | 15.56% |

#### **Summary Statistics:**

| Range of Scores    | 200-461 |
|--------------------|---------|
| Average Score      | 399.65  |
| Standard Deviation | 29.29   |
| Median Score       | 402     |

#### **Repeater Attempts**

| Total Number:      | 87 |        |
|--------------------|----|--------|
| Total Number Pass: | 32 | 36.78% |
| Total Number Fail: | 55 | 63.22% |

#### **Summary Statistics:**

| Range of Scores    | 290-429 |
|--------------------|---------|
| Average Score      | 366.21  |
| Standard Deviation | 23.95   |
| Median Score       | 368     |

#### Alternate Eligibility Examinees\*

| Total Number:      | 0 |       |
|--------------------|---|-------|
| Total Number Pass: | 0 | 0.00% |
| Total Number Fail: | 0 | 0.00% |

## NMTCB Annual Examination Overview 2020



#### Introduction

This summary report is intended to provide detailed information about the 2020 certification examination. The primary purpose of this report is to serve the needs of program directors and administrators. It contains a description of computer adaptive test (CAT) for classification, and provides detailed information about scaled scores and examination performance. The performance section includes a summary of examination data sorted by different groups of examinees as well as visual aids for the year 2020.

#### **Computer Adaptive Test (CAT) for Classification.**

In July 1996, the NMTCB began offering a computer adaptive test (CAT) for classification in association with ACT, Inc. The CAT for classification is designed to render a pass/fail decision. In a CAT of this type, examinees are NOT rank-ordered along a score scale in order to make a precise and accurate classification decision. In order to administer a CAT for classification, the items themselves are ranked at the decision point on the score scale according to their ability to classify accurately and quickly. Each item in the item pool is associated with the information on its difficulty (the proportion of examinees answering an item correctly) and discrimination (the ability of an item to distinguish between passing and failing individuals) levels. An item that has a difficulty level at or near the passing score and has good discrimination will be a better item for decision-making than another item that is too difficult or too easy or has little ability to discriminate between those examinees who should pass and those who should fail. ACT, Inc. psychometric staff obtained Item Response Theory (IRT) statistics for all items in the item pool.

A "classification" CAT is still adaptive in that an individual whose performance is significantly above or below the passing score will require fewer questions for classification. On the other hand, an individual whose performance is not clearly identified will need to answer more questions to demonstrate the required knowledge to pass the exam. The classification process will not be obvious to the examinee since there will be a certain number of unscored pretest questions that will be asked in order to obtain statistics on new questions for future use. For the classification CAT, the items that are administered to each and every candidate are the same type: there are no "difficult items for better examinees" or "easier items for poorer examinees." Each examinee answers a total of 90 items, and the items are different for each examinee.

The algorithm used in the classification CAT adjusts for differences in test form difficulty. For example, candidates that receive a CAT that is easier relative to the benchmark exam must answer more items correctly to receive a passing score. Conversely, if a candidate receives a set of items that is more difficult, they would be required to answer fewer questions correct to pass the exam. In essence, each CAT administered is equated so the passing level is appropriate for the set of items selected for administration to each candidate. Items for the classification CAT are selected in the following approximate proportions for each of five content domains of nuclear medicine technology: **I.** Radiation Physics & Detection (7%), **II.** Radiation Safety & Regulations (13%), **III.** Pharmaceutical & Radiopharmaceutical Agents (45%), **IV.** Instrument Operations & Quality Control (15%) and **V.** Clinical Procedures (40%).

The CAT for classification, while providing a high degree of confidence in the pass/fail decision does not allow the same analysis of individual performance and subgroup performance obtained with the paper and pencil exam. In the past, because all examinees that sat at the same administration of a test took the same test, comparative information was obtained. Because the primary purpose of the CAT exam is to classify candidates as pass or fail, CAT for classification selects items that are optimal for minimizing errors in classification, a critical consideration in an occupation certification program. Candidates whose ability estimates are close to the passing score require more items to make a pass/fail decision; whereas, those that are clearly significantly above the pass/fail mark need fewer items. Candidates may not skip a test question, and are not permitted to return to an item. Candidates are permitted to change their answers before moving on, at which time the item is scored by the computer.

#### Scaled Score Information:

Examination results are reported in terms of the scaled score, the mean scaled score, and a measure of the variability of the scaled score distribution -- the standard deviation.

As noted above, the main objective of the NMTCB CAT is to obtain a pass/fail decision with a high degree of precision. However, it was recognized that there are occasions when there is a need to know whether an examinee's performance is close to the passing score or a distance from it. Consequently, scaled scores were developed and reported beginning midway through the 1997 testing cycle and subgroup performance in rank order was made available at this time, also. The scaled score is a transformation of the IRT value that is calculated based on the examinee's responses to the items presented during the examination. The scaled passing score was set to 375. That is, the ability estimate obtained from IRT required to pass the examination was "anchored" at 375. It is very important to note that the scaled score value is not a percentage value.

#### **Content Outline Updates:**

NMTCB conducted a Job Task Analysis survey in April 2017. The survey results indicated a need for slight modification to the domain percentages of the entry level examination.

The examination content percentages were updated to be:

Domain I: Radiation Physics & Detection – 7% Domain II: Radiation Safety & Regulations – 13% Domain III: Pharmaceutical & Radiopharmaceutical Agents – 25% Domain IV: Instrument Operations & Quality Control – 15% Domain V: Clinical Procedures – 40%

Beginning January 1, 2018, the NMTCB's entry level adaptive examination scores are reported on a scale of 200-500, with **375** set as the scaled passing score. Prior to 2018, the scaled passing score was set at 75.

### **Overall Examinee Performance:**

Please refer to Table 1 for a general overview of the examination. This table presents the number of examinees who took the test, their average scaled score, and the pass rate for twenty-three years beginning 1996 up until 2020.

|      | Number of<br>Examinees | Mean Scaled<br>Score | Overall<br>Pass Rate | Pass Rate for NMT<br>Program Graduates |
|------|------------------------|----------------------|----------------------|--|
| 1996 | 671                    | 78.9                 | 88.1%                | 94.4%                                  |
| 1997 | 757                    | 78.8                 | 85.6%                | 92.4%                                  |
| 1998 | 664                    | 78.4                 | 83.8%                | 92.9%                                  |
| 1999 | 696                    | 78.3                 | 83.9%                | 93.0%                                  |
| 2000 | 792                    | 78.2                 | 81.0%                | 90.4%                                  |
| 2001 | 879                    | 77.9                 | 81.9%                | 90.1%                                  |
| 2002 | 1072                   | 78.02                | 78.6%                | 88.4%                                  |
| 2003 | 1327                   | 77.99                | 79.9%                | 87.1%                                  |
| 2004 | 1459                   | 78.35                | 82.6%                | 91.6%                                  |
| 2005 | 1652                   | 78.74                | 84.1%                | 90.0%                                  |
| 2006 | 1590                   | 79.05                | 87.9%                | 93.7%                                  |
| 2007 | 1694                   | 79.19                | 86.7%                | 91.7%                                  |
| 2008 | 1712                   | 79.30                | 86.3%                | 91.7%                                  |
| 2009 | 1466                   | 80.00                | 89.9%                | 94.3%                                  |
| 2010 | 1298                   | 79.33                | 88.2%                | 92.4%                                  |
| 2011 | 1184                   | 78.47                | 91.4%                | 94.9%                                  |
| 2012 | 1038                   | 78.25                | 88.2%                | 91.3%                                  |
| 2013 | 958                    | 78.26                | 88.2%                | 90.8%                                  |
| 2014 | 816                    | 78.19                | 87.6%                | 89.6%                                  |
| 2015 | 808                    | 77.92                | 86.8%                | 90.9%                                  |
| 2016 | 819                    | 77.00                | 83.15%               | 88.9%                                  |
| 2017 | 659                    | 78.67                | 80.27%               | 85.37%                                 |
| 2018 | 658                    | 397.59               | 81.91%               | 87.72%                                 |
| 2019 | 715                    | 397.02               | 79.02%               | 85.19%                                 |
| 2020 | 601                    | 394.81               | 77.54%               | 84.44%                                 |

 Table 1.
 1996 - 2020 NMTCB CAT Examinees

From Table 1, it can be seen that the number of examinees taking the test ranged from low candidate volume of 601 in 2020 to a high candidate volume of 1,712 in 2008. Please note, prior to 2018, the scaled passing score was set at 75.

|                       | Total  | Total Number | Pass Percentage for | Total Number | Fail                |
|-----------------------|--------|--------------|---------------------|--------------|---------------------|
|                       | Number | Pass         | Each Group          | Fail         | Percentage for Each |
|                       |        |              |                     |              | Group               |
| Program Graduates     | 514    | 434          | 84.44%              | 80           | 15.56%              |
| Repeat Examinees      | 87     | 32           | 36.78%              | 55           | 63.22%              |
| Alternate Eligibility | 0      | 0            | NA                  | 0            | NA                  |
| All Examinees         | 601    | 466          | 77.54%              | 135          | 22.46%              |

 Table 2.
 2020 Overall Examinee Performance

## **Group Performance 2020**

#### All Examinees:

A total of 466 out of 601 examinee (77.54 percent) attempts, passed the NMTCB certification examination in 2020 (Table 3).

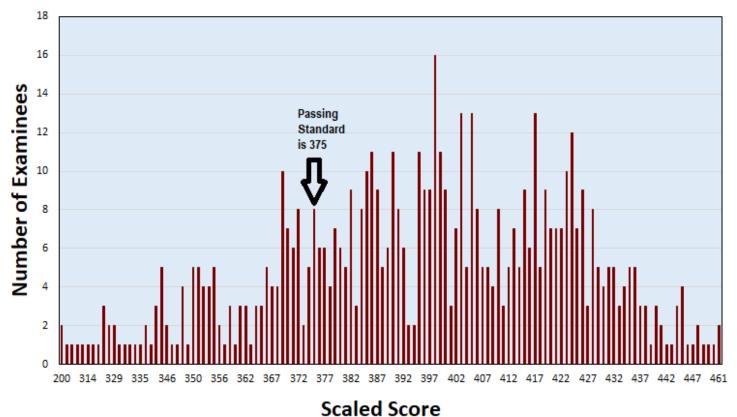
#### Table 3.All 2020 Examinees

| _ |                    |     |        |
|---|--------------------|-----|--------|
|   | Total Number:      | 601 |        |
| Ī | Total Number Pass: | 466 | 77.54% |
|   | Total Number Fail: | 135 | 22.46% |

#### Performance breakdown

| Range of Scores:     | 200 to 461 |
|----------------------|------------|
| Average Score:       | 394.81     |
| Standard Deviation:  | 30.89      |
| Median Scaled Score: | 398        |

#### Graph 1. All 2020 Examinees



## 2020 All Examinees

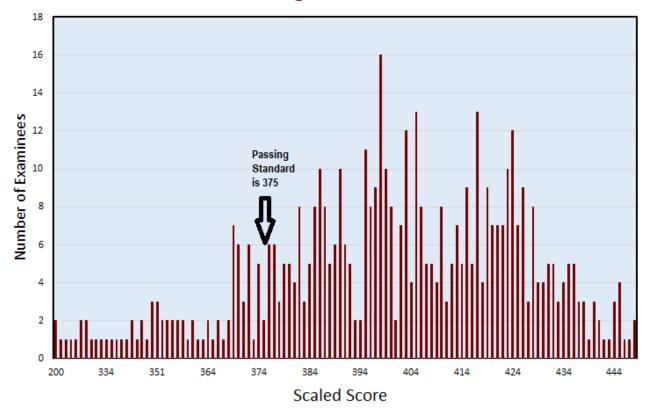
#### NMT Program Graduates - First Time Examinees:

A total of 434 out of 514 first-time examinees (84.44 percent) passed the examination in 2020 (Table 4). Only 80 program graduate first-time examinees (15.56 percent) did not pass the examination in 2020. A frequency distribution of these first-time examinees is provided below (Graph 2).

| Total Number:                           | 514                |        |
|---|--------------------|--------|
| Total Number Pass:                      | 434                | 84.44% |
| Total Number Fail:                      | 80                 | 15.56% |
| Summary Statistics:                     |                    |        |
| Summary Statistics:<br>Range of Scores: | 200 to 4           | 61     |
| U                                       | 200 to 4<br>399.65 | 61     |
| ange of Scores:                         |                    | 61     |

 Table 4.
 First Time Examinees

Graph 2. First Time Examinees (Nuclear Medicine Program Graduates)



## 2020 Program Graduates

#### **Repeat Examinees:**

Eight-seven (87) examinee attempts were from repeat examinees in 2020 (Table 5). A total of 32 out of 86 examinee attempts (36.78 percent) passed the examination. A total of 55 examinee attempts (63.22 percent) failed the examination. A frequency distribution of these repeat examinees scaled scores is also presented below (Graph 3).

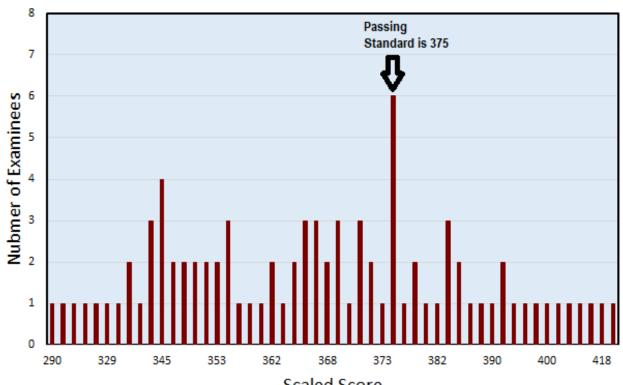
#### **Table 5.** 2020 Repeat Examinees

| Total Number:      | 87 |        |
|--------------------|----|--------|
| Total Number Pass: | 32 | 36.78% |
| Total Number Fail: | 55 | 63.22% |

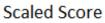
#### **Performance breakdown**

| Range of Scores:     | 290 to 429 |
|----------------------|------------|
| Average Score:       | 366.21     |
| Standard Deviation:  | 23.95      |
| Median Scaled Score: | 368        |

#### Graph 3. 2020 Repeat Examinees



## 2020 Repeaters



#### Alternate Eligibility\*:

NMTCB's alternate eligibility pathway for On the Job Trained (OJT) candidates was retired in 2015. This section is now meant to display the outcomes of first time candidates who were granted eligibility through an appeal decision determined by the NMTCB board of directors.

No first time appellant candidates were deemed eligible to sit for the entry level exam in the 2020 calendar year.

#### Summary:

Overall, 2020 was a successful year for both program directors and students of nuclear medicine technology programs. Of the examinees who graduated from nuclear medicine technology training programs, 434 (84.44 percent) passed the examination in 2020.

As always, the NMTCB remains sensitive to the needs of the program directors and their students. The Board is committed to offering the premier certification program for nuclear medicine technologists. Please let us know if there is anything that should be included in future exam reports. We welcome your comments/suggestions.

## NMTCB 3558 Habersham at Northlake Building I Tucker, GA 30084

(404) 315-1739 Fax: (404) 315-6502

board@nmtcb.org www.nmtcb.org